

Differences in Sexual Health Communication: The Use of Latent Class Analysis to Inform HIV Intervention Tailoring for Young Black Women



Jaih Craddock, PhD, MSW, MA
Assistant Professor
Jaih.Craddock@ssw.umaryland.edu



Background

- Black American women account for 57% of new HIV infections among U.S women [3].
- Challenges remain in identifying which Black women are at elevated risk for HIV [5] due to complex and multifaceted factors associated with HIV acquisition (e.g., individual behaviors, social network dynamics, and HIV knowledge and prevention awareness) [6].







Why Latent Class Analysis?

The literature has...

- 1. Understudies sexual health communication differences among young Black women, and
- Overlooked how these differences may be associated with YBWs HIV prevention and risk behaviors.

Latent class analysis (LCA) is a method used to provide insight into patterns of behaviors. Specifically, LCA identifies subgroups within a sample and highlights underlying profiles and conditional probabilities (in this case, of communication) within an emerging latent class.

Why Sexual Health Communication?

- It has shown to be a critical determinant of HIV prevention behaviors cross the lifespan [13].
- Little attention has been given to understanding who (besides partners)
 YBW may communicate with about sexual health topics or how it may be associated with YBW's HIV prevention behaviors.
- Variations in sexual health communication with SNMs may be associated with effectiveness outcomes of HIV interventions targeting YBW.





Who? When?

(Methods)

Recruitment

- June 4, 2018 to December 2, 2018
- Fourteen YBW (seeds) were recruited from various community organizations in the Los Angeles area and on Twitter and Facebook.

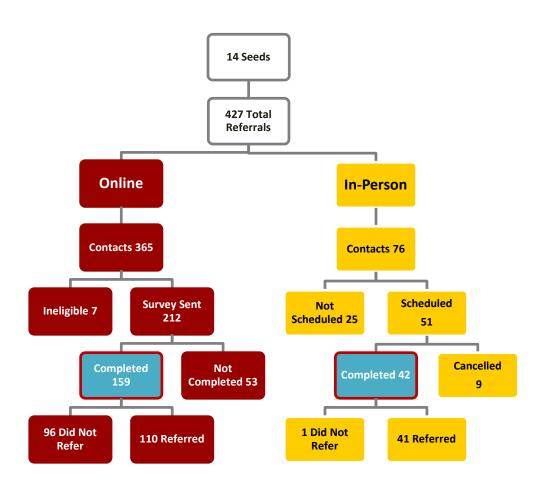
Screening and enrollment

- (a) 18 to 24 years of age
- (b) Identify as a Black or African American woman
- (c) Ever sexually active

Respondent Driven Sampling

As part of the RDS, participants were asked to invite at least three eligible
 YBW to participate in the study, until 200 women have participated.

What?





Who? What?

Demographics (n = 180)

Age: 18 to 24 years (M = 21.15)

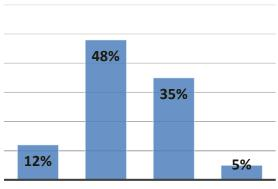
Regions lived in...

- 42.13% South
- 41.01% West
- 8.99% Northeast
- 7.87% Midwest

Outcome Variables

- 72.22% Reported ever tested for HIV
- 40.22% Reported using a condom at last sex
- 36.11% Reported being interested in using PrEP for HIV prevention

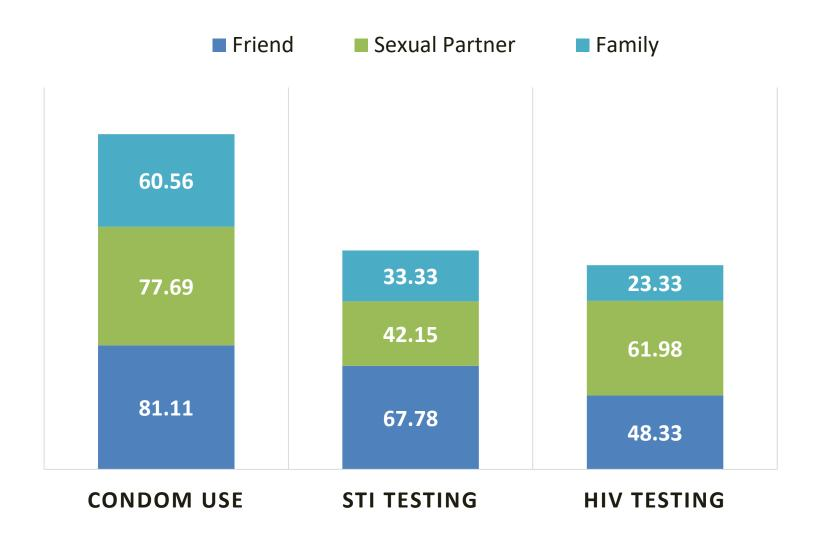
Education



HIGH SCHOOL SOME COLLEGE BACHELOR'S PROFESSIONAL



SH Communication with SNMs



What did we find? (Results)



There were SEVEN Subgroups of Cisgender Young Black Women



Spoke about condom use with Friends and Family



Spoke to Friends & Partners



Spoke to Friends & Family











What did we find?

(Results)



Table 3. Seven class latent class analysis model of conditional probabilities of sexual health communication (n = 176)

Table 5. Seven class latent el	class analysis model of conditional probabilities of sexual health communication (n – 176)								
	Class 1	Class 2	Class 3	Class 4	Class 5	Class 6	Class 7 No One		
	Condom	Friends &	Friends &	Everyone	Friends	Partners			
	Use Only	Partners	Family		Only	Only			
N (%)	38 (21.59)	16 (9.09)	19 (10.80)	34 (19.32)	32 (18.18)	8 (4.55)	29 (16.48)		
Talk to Family Members about									
Condom Use	1.00	0.47	0.84	1.00	0.30	0	0.24		
STI Testing	0.30	0.11	1.00	0.86	0	0	0		
HIV Testing	0	0	0.79	0.75	0	0.13	0		
Talk to Friends about				1 1			1 1		
Condom Use	1.00	1.00	0.95	0.89	0.97	0	0.36		
STI Testing	0.64	1.00	1.00	0.85	0.76	0	0.17		
HIV Testing	0	0.91	1.00	0.77	0.62	0.13	0		
Talk to Sexual Partners about		_		1 1			1 1		
Condom Use	0.47	0.86	0.20	0.91	0.31	1.00	0.29		
STI Testing	0.43	0.84	0	0.93	0	0.88	0.27		
HIV Testing	0.05	0.71	0	0.83	0	1.00	0		



What else did we find?

(Results)

Table 4. Univariable multinomial regression models with Class 4 as reference group

Two to the contract manner in State in the contract the contract State													
	Class 1			Class 2		Class 3		Class 5		Class 6		Class 7	
	Condom Use		Friends & Partners		Friends & Family		Friends only		Sexual Partners only		No One		
	<u>OR</u>	<u>95% CI</u>	<u>OR</u>	95% CI	<u>OR</u>	<u>95% CI</u>	<u>OR</u>	<u>95% CI</u>	<u>OR</u>	95% CI	<u>OR</u>	95% CI	
Sex in the prior 30 days	0.50	0.18, 1.20	1.21	0.39, 3.78	0.31	0.12, 0.86	0.40	0.17, 0.97	0.91	0.24, 3.51	0.91	0.36, 2.33	
Condom use at last sex	1.27	0.45, 3.57	2.94	0.95, 9.11	1.14	0.40, 3.27	2.87	1.17, 7.02	2.48	0.66, 9.37	1.42	0.54, 3.70	
Ever tested for HIV	0.21	0.06, 0.71	0.37	0.09, 1.51	1.09	0.23, 5.22	0.16	0.05, 0.48	0.90	0.12, 6.56	0.37	0.11, 1.23	
Interest in PrEP	0.54	0.20, 1.48	0.75	0.12, 2.22	0.91	0.34, 2.42	0.88	0.37, 2.08	***	****	0.45	0.17, 1.19	
Participated in HIV	0.16	0.03, 0.99	0.46	0.12, 1.69	0.73	0.25, 2.13	0.58	0.22, 1.54	0.68	0.16, 3.00	0.31^	0.09, 1.02	
prevention Program													



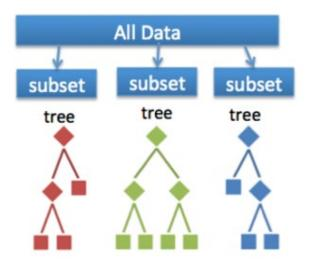




So... What does this mean?

(Discussion & Implications)

Without assessing subgroup differences, a highly effective intervention may not be effective for a seemingly homogeneous population.







Limitations

- Cross-sectional
- Data were self-reported
- Study was respondent driven



Acknowledgments

Thank you to the members of the community advisory board for their time, support, and guidance on this project and the young Black women who participated in this study! This research could not happen without you!

Funded by







Supported by







THANK YOU! QUESTIONS?

E: Jaih.Craddock@ssw.umaryland.edu

T: @jbcraddock



POCKET SLIDES

What did we find?

(Results)

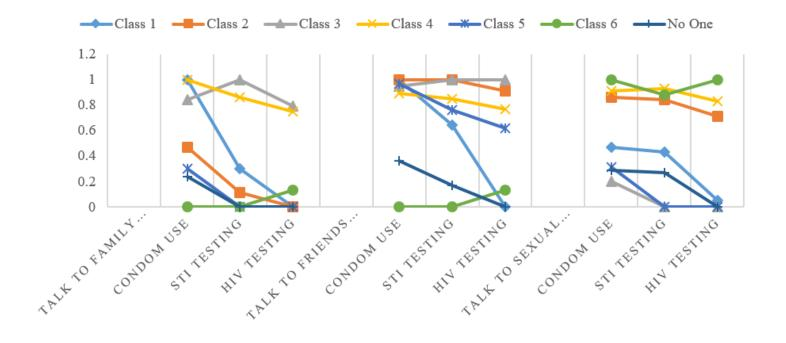


Figure 1. Item Response Probabilities for Sexual Health Communication Across the Seven Classes



What did we find?

(Results)

There were SEVEN Subgroups of Cisgender Young Black Women



Only Talk about condoms
With Friends and Family



Only Spoke to Friends and Partners



Only Spoke to Friends and Family



Spoke to Everyone



Only Spoke with Friends



Only Spoke with Partners



