

UCLA Global Health Presentation

April 30, 2019

## **ABOUT KHG AND OUR PARTNERS**

BILL & MELINDA GATES foundation

























## KHG ADVOCACY PARTNERSHIPS

### WITH STATE AND COMMUNITY-BASED ORGANIZATIONS

#### Regional Global Health Alliances







#### Universities



Global Health Institute









#### Other State-Based Partners







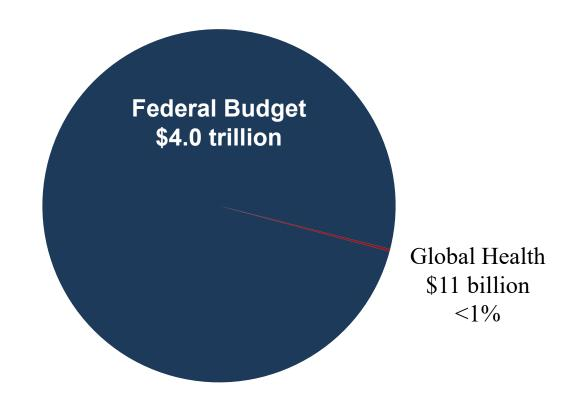


### U.S. GLOBAL HEALTH LEADERSHIP

- From FY 2002 to FY 2010, U.S. Global Health Assistance increased from \$2b to \$10b per year through launch of PEPFAR, PMI, Global Health Initiative, NTDs initiative, etc.
- US global health assistance represents nearly 1/3 of all global health assistance.
- \$10 billion per year is ¼ of 1 percent of US Federal budget.

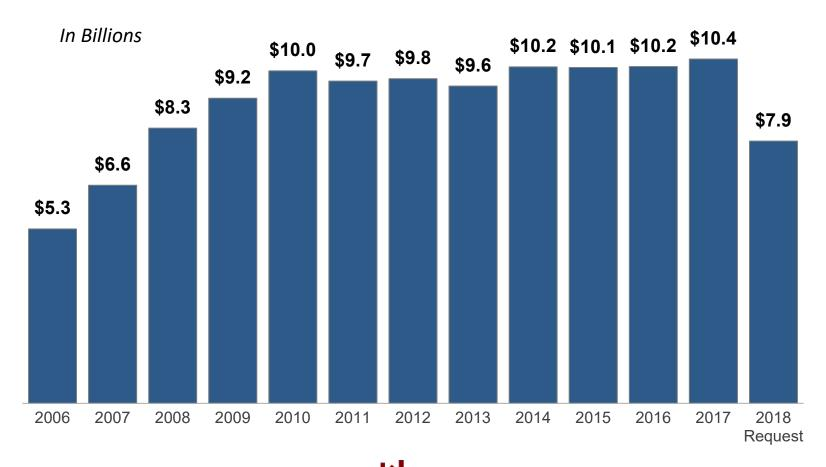


# U.S. Global Health Funding as a Share of the Federal Budget, FY 2018 Funding





## U.S. Global Health Funding, FY 2006 - FY 2018 Request

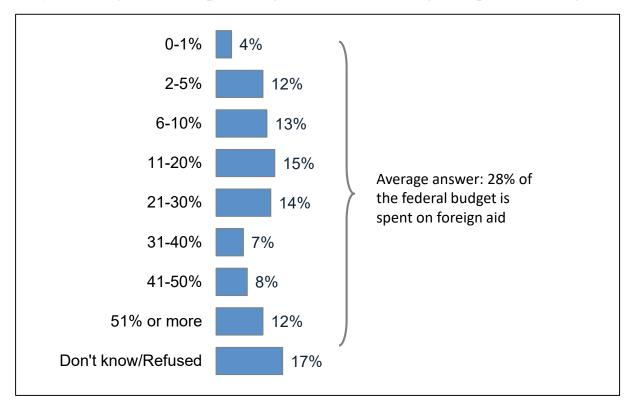




## GLOBAL HEALTH USG FUNDING: PERCEPTION VS. REALITY

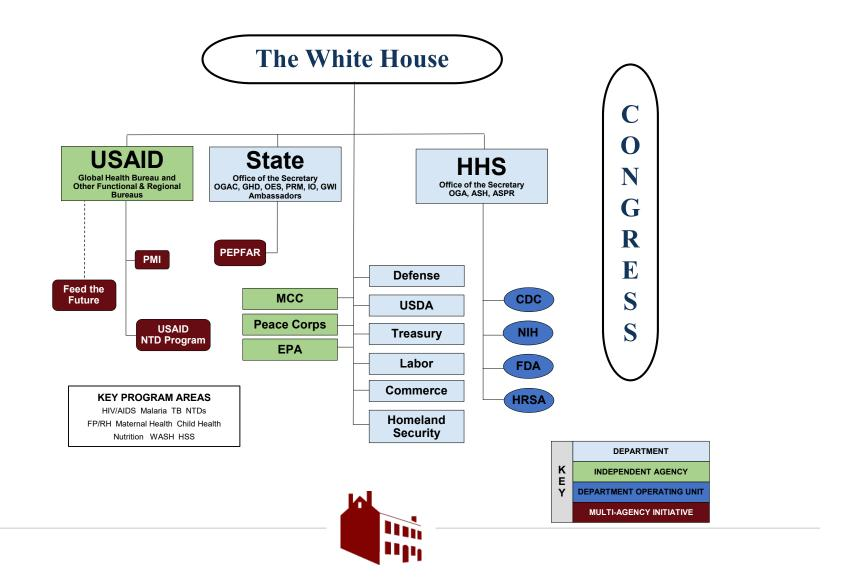
#### **Public Overestimates Share Of Budget Going To Foreign Aid**

Just your best guess, what percentage of the federal budget is spent on foreign aid?





## ORGANIZATION OF U.S. GOVERNMENT GLOBAL HEALTH EFFORTS



## **KEY U.S. GOVERNMENT GLOBAL HEALTH EFFORTS**

#### **Disease-Specific Programs**

- **HIV/AIDS** President's Emergency Plan for AIDS Relief (PEPFAR)
- Malaria President's Malaria Initiative (PMI)
- Tuberculosis (TB)
- Neglected tropical diseases (NTDs)
- The Global Fund to Fight AIDS, Tuberculosis and Malaria
- Emerging infectious diseases and pandemic preparedness (Zika response)

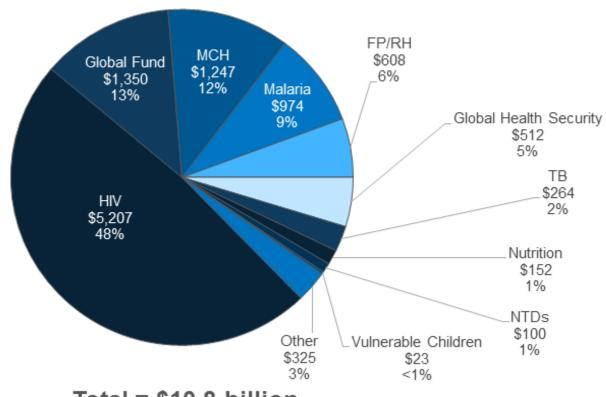
#### **Population-Based and Other Programs**

- Maternal, newborn, and child health (MNCH)
- Family planning and reproductive health (FP/RH)
- Nutrition Feed the Future
- Clean water, sanitation, & hygiene (WASH) Water for the Poor Act



### U.S. Global Health Funding, Distribution by Sector,

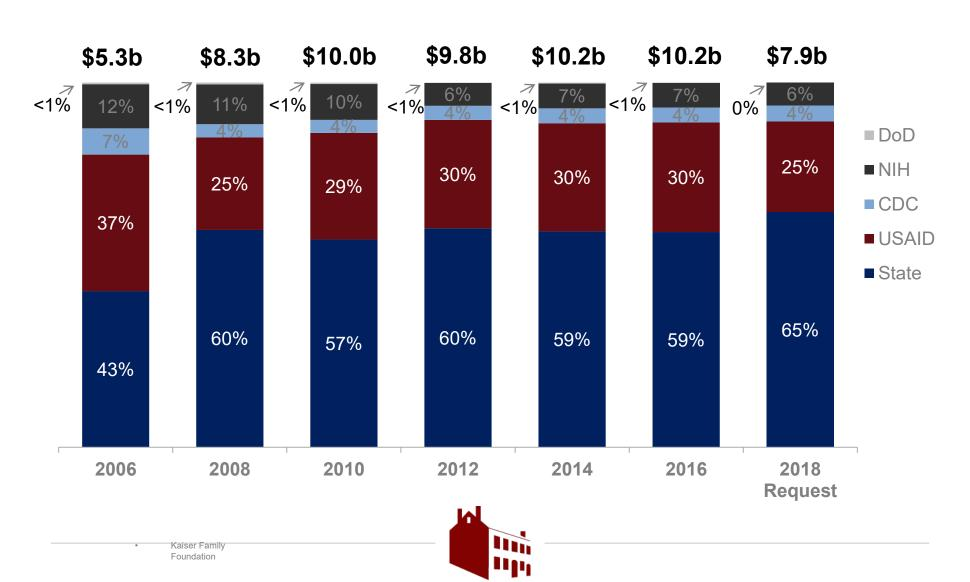
#### In Millions







# U.S. Global Health Funding, Distribution by Agency, FY 2006 - FY 2018 Request



# Top 5 Donors for Global Health, by Sector

#### In Billions

HIV				
Donor	% of Funding			
U.S.	61%			
Global Fund	19%			
U.K.	4%			
UNAIDS	3%			
World Bank	2%			
Total	\$7.6			

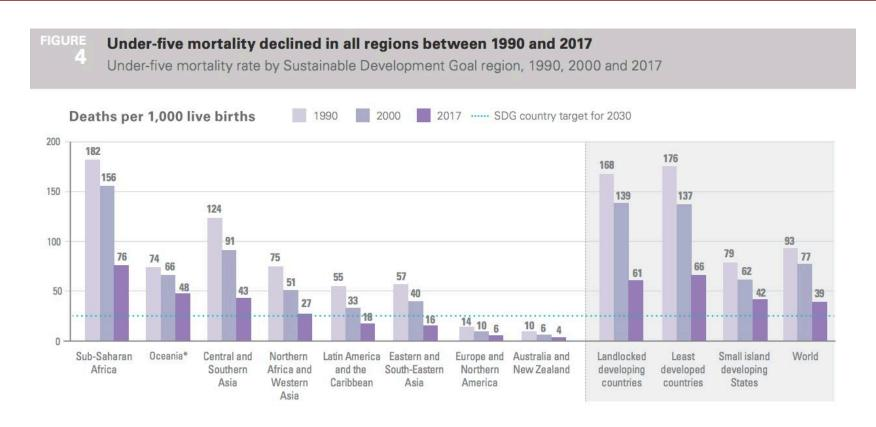
Tuberculosis				
Donor	% of Funding			
Global Fund	60%			
U.S.	21%			
Canada	6%			
World Bank	4%			
U.K.	4%			
Total	\$0.7			

Malaria				
Donor	% of Funding			
Global Fund	57%			
U.S.	26%			
U.K.	7%			
World Bank	6%			
Canada	1%			
Total	\$1.5			

FP/RH				
Donor	% of			
Donor	Funding			
U.S.	29%			
UNFPA	19%			
U.K.	13%			
Netherlands	6%			
World Bank	5%			
Total	\$1.8			



## GLOBAL HEALTH SUCCESSES - CHILD SURVIVAL



#### Past 25 years:

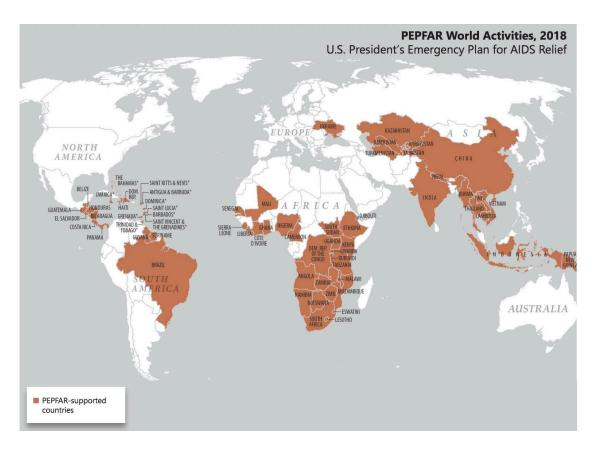
- Under-five child deaths cut by 60% (from 12.6M a year in 1990 to 5.4M year in 2017) in the developing world, despite birth rate increasing
- As of 2017, 17,000 more children, aged five and under, survive each day than in 1990.



## **GLOBAL HEALTH SUCCESSES – PEPFAR**



- Africa went from 50,000 on treatment before 2003, to 11.5 million today (14 million globally)
- Initial 2-7-10 Goals Reached across 15 focus countries





## **GLOBAL HEALTH SUCCESSES – VACCINES**



- 73 countries have now introduced underused and new vaccines.
- Immunization currently averts an estimated 2 to 3 million deaths every year.
- >10 million future deaths averted through the immunization of >690 million children.



## **GLOBAL HEALTH SUCCESSES – POLIO AND MALARIA**


#### **Polio**

Polio cases have been reduced by 99% since 1988 (from an estimated 350,000 cases then, to 22 reported cases in 2017).



#### **Malaria**

The mortality rate for malaria fell by 60% and the number of malaria cases dropped by 37% globally between 2000 and 2015. During the same time period, there were 6.2 million deaths were averted, including the deaths of 5.9 million children under five.





# Bipartisan Support for Global Health











# 2019 Global Health Advocacy



## WHAT DID THE 2018 ELECTION MEAN FOR GLOBAL HEALTH?

- Loss of Key Foreign Policy Leaders in Congress and Emergence of New Players
  - House Foreign Affairs Committee- Eliot Engel (D-NY), Mike McCaul (R-TX), Karen Bass (D-CA)
  - Senate Foreign Relations Committee- Jim Risch (R-ID)
  - House Appropriations Committee- Nita Lowey (D-NY), Kay Granger (R-TX)
  - A record-breaking number of women have been elected to serve in the next Congress, breaking the prior record of 107 currently at the Capitol.
- Budget and Appropriations Challenges
  - Proposal of severe cuts (25%) to US global health programs have been rejected by Congress last two years
  - More troubling signs on the budget front
    - Rising deficits
    - Increased spending on servicing the debt- from \$485b in FY20 to \$730b in FY23
    - Expansion of the Mexico City Policy to all US global health assistance
- Can Bipartisan Support for Global Health be Maintained in Current Political Environment?



# **FY19 Budget and Appropriations**

- FY19 Appropriations signed into law on February 15<sup>th</sup>
- International Affairs Account received \$200m increase to \$54.4 billion
- Global health budget increased by \$147m, with increases going to HIV/AIDS, TB and nutrition.



# **FY20 Budget and Appropriations**

- Annual President's Budget Request- March 11<sup>th</sup> release
- Congressional Budget Resolutions (302a)- March/April
- Appropriations Process
  - State Foreign Operations and Labor-HHS
  - Hearings
  - Budget caps and 302b allocations- April/May
  - Committee Markups
  - Conference negotiations and final passage



## **FY20 President's Budget Request**

- 24 percent cut to International Affairs Account
- 28 percent overall cut to global health programs
- Steep cuts to HIV/AIDS (PEPFAR and Global Fund), international family planning, and nutrition
- Global Fund Replenishment
- TB increase due to health security threat posed by MDR TB, which has become a White House focus.
- Health Security prioritization of GHSA commitments and USAID EPT account.



## FY20 PRESIDENT'S BUDGET REQUEST FOR GLOBAL HEALTH

	FY18 Enacted	FY19 Enacted	FY20 Request	Change from FY19
Bilateral PEPFAR	\$4.32 billion	\$4.37 billion	\$3.35 billion	-23%
Global Fund	\$1.35 billion	\$1.35 billion	\$958 million	-29%
USAID HIV/AIDS	\$330 million	\$330 million	\$0	-100%
Malaria	\$755 million	\$755 million	\$674 million	-11%
Tuberculosis	\$261 million	\$302 million	\$261 million	-14%
Maternal/Child Health	\$830 million	\$835 million	\$620 million	-26%
Vulnerable Children	\$23 million	\$24 million	\$0	-100%
Nutrition	\$125 million	\$145 million	\$79 million	-46%
Family Planning	\$608 million	\$608 million	\$237 million	-61%
NTDs	\$100 million	\$103 million	\$75 million	-27%
Global Health Security	\$73 million	\$100 million	\$90 million	-10%
Total	\$8.69 billion	\$8.84 billion	\$6.34 billion	-28%



# 116th Congress Global Health Legislation

- Advocacy Community Priorities
  - Protecting global health funding
  - Global Fund replenishment
  - Acting on the Call MNCH advocacy
  - Global Health Security
  - Continued funding increases for nutrition, TB
- Legislation
  - FY20 SFOPS and Labor-HHS Appropriations bills
  - Global Health Security Act
  - REACH Act
  - Global HER Act



# **Trump Administration and Global Health**

- Budget Cuts
- Expanded Mexico City Policy- Protecting Life in Global Health Assistance
- USAID Global Health Priorities
  - Maintaining existing commitments
  - USAID Transformation and Journey to Self-Reliance
  - New Partners Initiative
  - Local implementation
- Administration Development Initiatives
  - Development Finance Corporation
  - Global Women's Empowerment
  - New Africa and Central America Strategies



# **Multilateral Leadership in Global Health**

- Major Multilateral Replenishments
  - 2019 Global Fund to Fight AIDS, TB and Malaria
  - 2020 Global Alliance on Vaccines and Immunization
  - 2020 Nutrition for Growth
  - Global Polio Eradication Initiative
  - Global Financing Facility













# Multilateral Leadership in Global Health

- US Leadership in the UN System
  - Role of UN in global health (WHO, UNICEF, UNFPA, UNDP, UNHCR)
  - Proposed funding cuts
  - Multilateral Aid Reviews
  - New US Ambassador to the UN

















13 CHART



















# **Multilateral Leadership in Global Health**

- US Leadership in the World Bank Group
  - Proposed funding cuts
  - World Bank Capital Increase
  - David Malpass- new World Bank President
  - Role of World Bank Group in global health















## Multilateral Cooperation and Global Development Finance Gap

- \$2.5 trillion annual finance gap to meet SDG targets
- Tectonic shift in public and private capital flows
  - Official Development Assistance less than 10% of capital flows at \$150b/year
  - DFI resources increase from \$10b to \$70b
  - DRM resources in Africa increase from \$100b to \$460b
  - \$4 trillion in taxes collected in developing countries
  - Impact has investing increased by 1000% to more than \$500b/year
  - \$100 trillion in Assets Under Management- Milken Conference



# **Advocacy Resource Tool Kit**

#### **Global Health Backgrounders**

- GHC Global Health Primer
- CRS Report on U.S. Foreign Assistance Programs
- <u>CRS Report on Global Health Programs</u>
- Kaiser Family Foundation Global Health Policy Overview
- Foreign Assistance Program Budget Chart

#### **Letters/Articles**

- Admiral Staviridis and General Zinni Letter
- FY20 NGO Statement to Congress on International Affairs Budget

